



AZTEC DONUT FRYER PLC VERSION

SPARES MANUAL

MACHINE NO.FG059

When ordering spares please quote the **machine serial number** which can be found on the silver information plate of the machine and on the front cover of your manual.

MONO EQUIPMENT
Queensway
Swansea West Industrial Estate
Swansea. SA5 4EB UK

Tel. +44(0)1792 561234 email:spares@monoequip.com Spares Tel. +44(0)1792 564039 Fax. 01792 561016

FG059 AZTEC SPARES REV A19 27-03-19

SAFETY SYMBOLS

The following safety symbols are used throughout available product documentation and the operating manual (available at www.monoequip.com).

Pay special attention to information marked with the following symbols.



WARNING

Indicates a hazardous situation which, if not avoided, will result in death or serious injury.



WARNING

Indicates a hazardous situation which, if not avoided, will result in electric shock.



CAUTION

Indicates a hazardous situation which, if not avoided, will result in minor or moderate injury.

ELECTRICAL SAFETY AND ADVICE REGARDING SUPPLEMENTARY ELECTRICAL PROTECTION:

Commercial bakeries, kitchens and foodservice areas are environments where electrical appliances may be located close to liquids or operate in and around damp conditions or where restricted movement for installation and service is evident.

The installation and periodic inspection of the appliance should only be undertaken by a qualified, skilled and competent electrician, and connected to the correct power supply suitable for the load as stipulated by the appliance data label. The electrical installation and connections should meet the necessary requirements of the local electrical wiring regulations and any electrical safety guidelines.

No work should be undertaken without disconnecting the power.

We Recommend:

- Supplementary electrical protection with the use of a residual current device (RCD)
- Fixed wiring appliances incorporate a locally situated switch disconnector to connect to, which is easily accessible for switching off and safe isolation purposes. The switch disconnector must meet the specification requirements of IEC 60947.

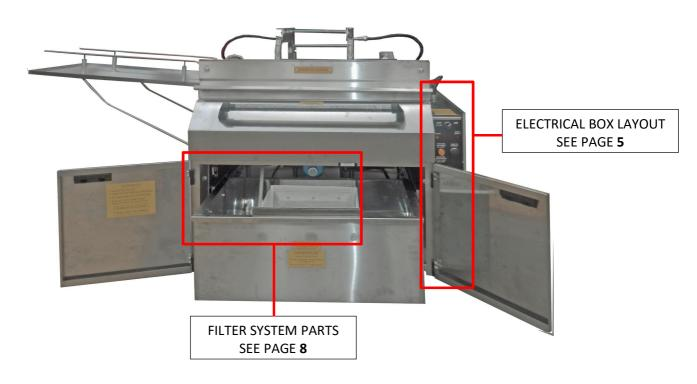


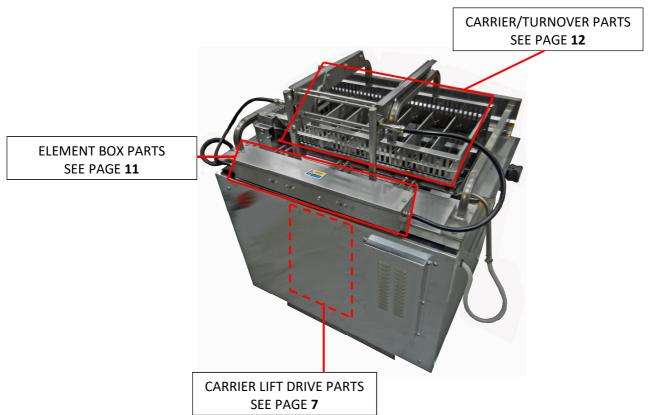
The supply to this machine must be protected by a 30mA RCD

AZTEC FRYER SPARES

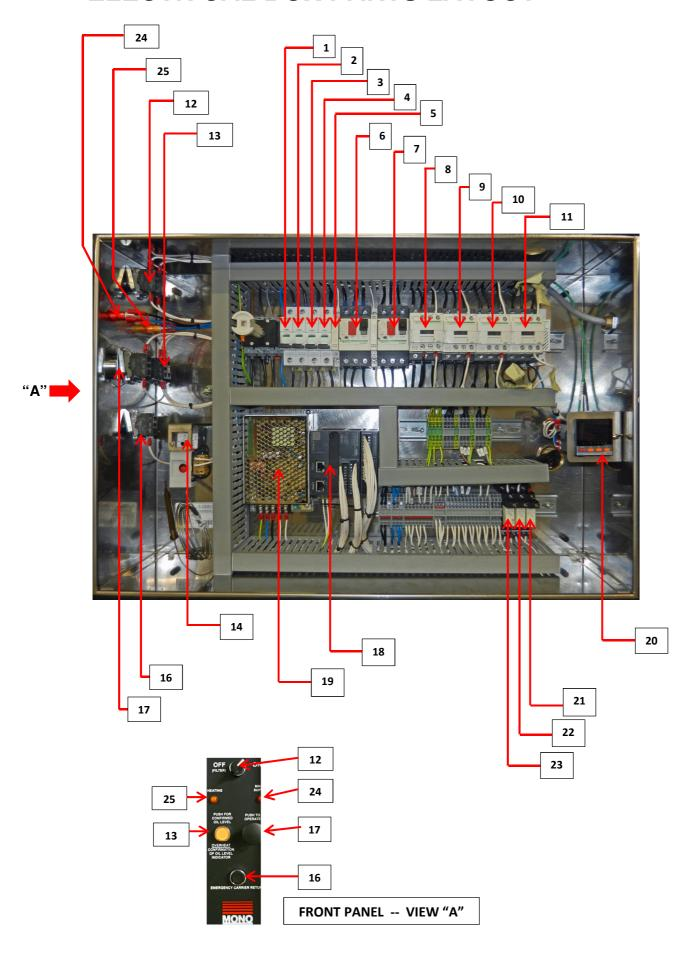
MAIN COMPONENT PARTS LAYOUT ————			
ELECTRICAL BOX PARTS LAYOUT —————	- - 5		
ELECTRICAL BOX PART NUMBERS	- 6		
CARRIER LIFT DRIVE PARTS	- -7		
FILTER SYSTEM PARTS ————————————————————————————————————	- -8		
PUMP AND FITTINGS PUMP CONNECTIONS AND TAP FITTINGS	- 9 - 10		
ELEMENT BOX PARTS ————————————————————————————————————	— - 11		
CARRIER/TURNOVER PARTS ————————————————————————————————————	- -12		

MAIN COMPONENTS PARTS





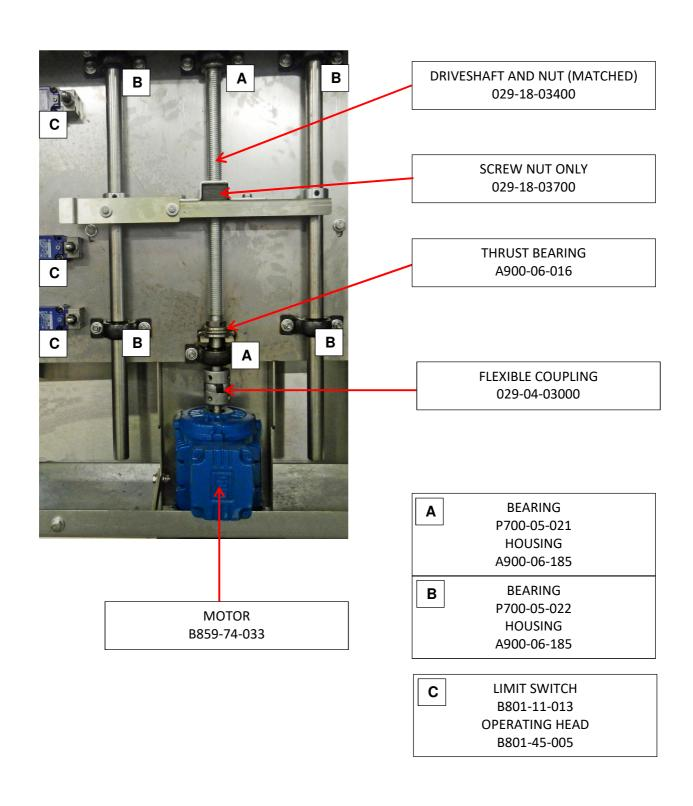
ELECTRICAL BOX PARTS LAYOUT




ELECTRICAL BOX PART NUMBERS

ITEM	PART NUMBER	DESCRIPTION	QTY
1	B872-22-062	CONTROL MCB	1
2	B872-22-008	HEATING MCB	1
3	B872-22-008	HEATING MCB	1
4	B872-22-008	HEATING MCB	1
5	B801-14-012	AUX CONTACT BLOCK	1
6	B801-03-018	PUMP MOTOR STARTER	1
7	B801-03-020	MAIN MOTOR STARTER	1
8	B801-08-021	HEATING ELEMENT CONTACTOR	1
9	B801-08-031	PUMP CONTACTOR	1
10	B801-08-031	CARRIER MOTOR UP CONTACTOR	1
11	B801-08-031	CARRIER MOTOR DOWN CONTACTOR	1
12	WAITING ELECTRICAL DEPT CONFIRMATION		
13	WAITING ELECTRICAL DEPT CONFIRMATION		
14	B873-30-001	OVERHEAT THERMOSTAT	1
16	WAITING ELECTRICAL DEPT CONFIRMATION		
17	WAITING ELECTRICAL DEPT CONFIRMATION		
18	WAITING ELECTRICAL DEPT CONFIRMATION		
19	B801-93-005	POWER SUPPLY	1
20	B817-91-002	TEMPERATURE CONTROLLER	1
21	B801-37-001	VALVE OPEN RELAY	1
22	B801-37-001	VALVE CLOSE RELAY	1
23	B801-37-001	BUZZER RELAY	1
24	B842-43-001	RED INDICATOR LIGHT	1
25	B842-43-002	AMBER INDICATOR LIGHT	1

CARRIER LIFT DRIVE PARTS




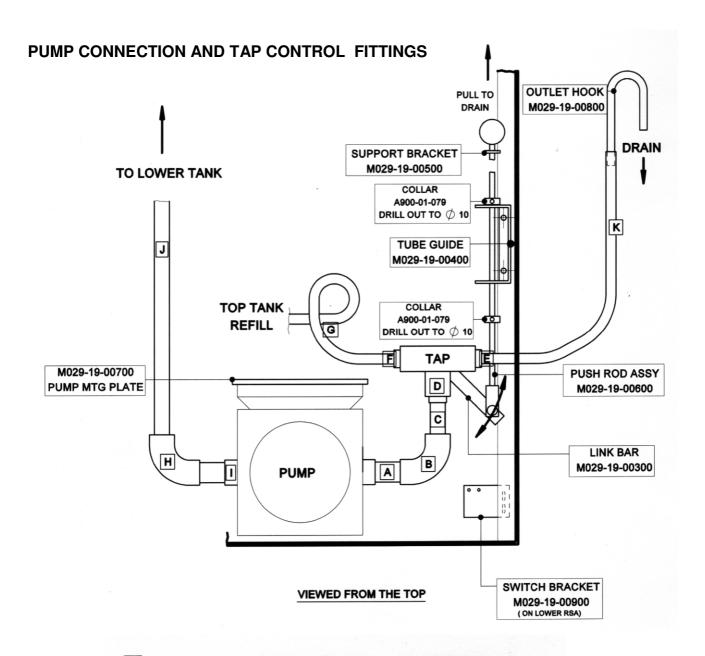
FILTER SYSTEM PARTS



PUMP AND FITTINGS

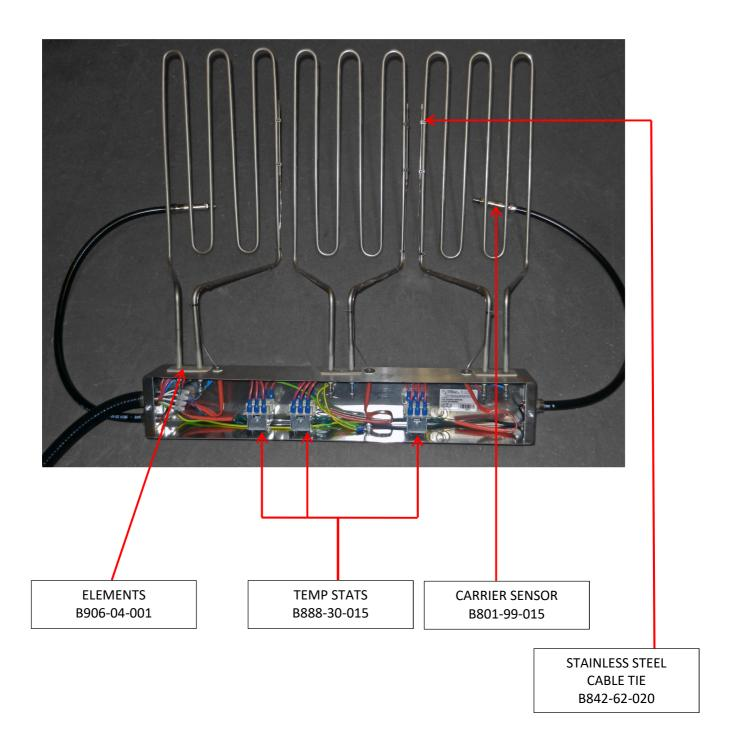
CONNECTIONS FITTING LIST ON NEXT PAGE





- A 4900-34-291 1/4BSP X 1/4BSPT + COPPER WASHER
- B A900-34-290 1/4BSP X 1/4BSP ELBOW
- C A900-34-246 1/4M X 1/4F
- D A900-34-247 1/4M X 1/2TM
- E A900-34-292 1/2BSPT X 3/8 BARB
- F A900-34-248 1/2 BSPT X 3/8 MALE NIPPLE
- G 029-19-02100 METALLIC CONVOLUTED HYDRAULIC HOSE
- H A900-23-031 3/8 ELBOW
- A900-23-030 1/4BSP X 3/8BSPT + COPPER WASHER
- J M029-19-05900 3/8BSPT X 450 LG
- K A900-23-032 FLEX TUBING

ELEMENT BOX PARTS





ELEMENT BOX LID 029-25-36100

CARRIER/TURNOVER PARTS

